Gallery of latest walk-behind mower models

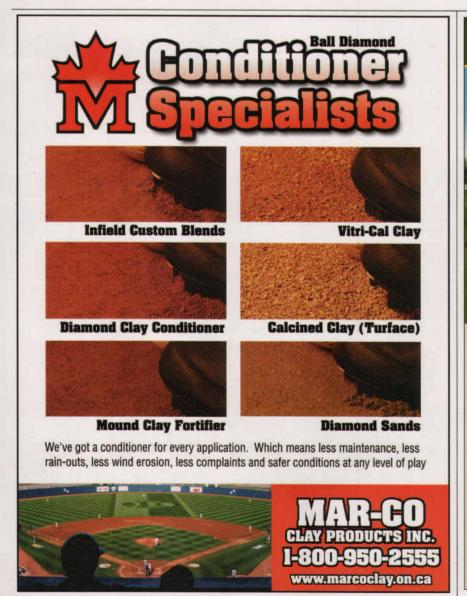
JACOBSEN HYDRO

The Jacobsen Hydro commercial walk-behind mower can be equipped with a fully-floating cutting deck ranging in size from 36- to 61-in. wide or fixed decks from 36- to 54-in. wide. All decks feature 10 gauge steel and 7 gauge skirts. Engine choices include 15-, 17- or 21-hp Kawasaki V-Twin OHV gas engines. The patented Z-Control handles deliver true zero-turn radius capability with independent speed controls for each wheel. Jacobsen/888-922-8873 For information, circle 054 or


see http://www.oners.ims.ca/2915-054

HONDA COMMERCIAL MOWER

Honda's HRC216K1HXA Commercial Series mower includes: large capacity rear grass bag; 9-in., ball bearing supported wheels; shaft drive; six mowing height adjustments; and the Roto-Stop blade brake clutch configuration, a 21-inch, heavy-duty stamped steel deck, electronic ignition and recoil start. Honda Power Equipment/800-426-7701 For information, circle 059 or see http://www.oners.ims.ca/2915-059



Circle 154 on card or www.oners.ims.ca/2915-154



TLE FOR SECOND BEST!

First Products 800-363-8780 www.1stproducts.com · sales@1stproducts.com

Circle 164 on card or www.oners.ims.ca/2915-164

SCAG WALK-BEHINDS

Scag walk-behind mowers feature an exclusive Advantage cutter deck for a clean, finished cut in less time. Scag spindle assemblies sport cast-iron housings and a matched set of Timken tapered roller bearings for more load-carrying capacity than competitive ball bearings. Top-mounted grease fittings make maintenance quick and easy and grease relief poppets prevent overgreasing.

grease relief poppets prevent overgreasin Fixed and floating decks available. Scag/920-387-0100 For information, circle 060 or see http://www.oners.ims.ca/2915-060





LOCKE TURF REEL MOWERS

The Commercial Series walk behind reel mowers from Locke Turf have been manufactured since 1928. The CL series come standard with a free floating cutting unit that is independent of the mower chassis, allowing the unit to follow the terrain with great precision. All models have a blade option of 6, 7, 8, or 10-blades for the conventional reel and 8 or 10-blades for the "V" reel. The patented "V" reel from Locke eliminates the daily reel to bedknife adjustment and stays sharp with virtually no grinding. Locke Turf/800 537-3713 For information, circle 057 or see http://www.oners.ims.ca/2915-057



TORO GREENSMASTER

The Toro Greensmaster 1600 is the walk-behind reel mower used to mow and roll intricate patterns. Features include a 26-in. cutting width, extended height of cut range and a dimpled traction drum for better traction. Units have two rollers across the full width of the cutting unit providing a cleaner cut and more definition in striping.

The Toro Company/800-348-2424 For information, circle 056 or see http://www.oners.ims.ca/2915-056



Circle 165 on card or www.oners.ims.ca/2915-165

Because *their* definition of "playable" will never be the same as yours.

Most sport facilities are often faced with very short periods of time between sport seasons to get their fields "playable".

DuPont[™] Turf Blankets[™] will enhance germination and root growth, allowing for earlier usage and greater survival through seasons.

For more information call: 1-800-289-2448

DuPont[™] Turf Blanket[™] with Xavan[®]

The miracles of science



HIGH HP WALK-BEHIND

Hustler Turf Equipment's Super WalkBehind line standard features include: Kawasaki engine; H-Bar Steering to reduce operator fatigue; sulky pulling power; can run double blades or mulch; large tires for speed; and lifetime warranty on decks' leading edge. Hustler Turf Equipment/800-395-4757 For information, circle 063 or see http://www.opers.ims.ca/2915-063





EDGER AND CABLE LAYER BlueBird's BedBug land-

scape edger creates landscape beds with its bed shaping head and the CableLayer trenches, buries, and backfills fence or landscape lighting in one operation. A common platform and interchangeable blades and shields (available in optional kits) allow you to switch between each unit in a matter of minutes. BlueBird/800-808-BIRD For information, circle 065 or see http://www.oners.ims.ca/2915-065

DEERE WALK-BEHIND GREENS MOWERS

The John Deere B-Series Walk-Behind greens mower feature true 18-, 22-, and 26-in. cutting units respectively. The 220B and 260B feature direct drive and optional reverse. All models are equipped with a floating handle bar design that is stronger, yet weighs the same as previous models. New bedknife-to-reel adjustment knobs make for easier precision adjustments. The GPX nylon drive chain along with a larger muffler reduces noise levels. John Deere/800-537-8233 For information, circle 062 or see http://www.oners.ims.ca/2915-062







Beacon Ballfields is now Beacon Athletics!

Circle 167 on card or www.oners.ims.ca/2915-167

TOOLCAT OPTIONS

Bobcat Company has added two factory options to its Toolcat 5600 utility work machine. The new B-Series 5600 is available with a turbo-charged, diesel engine and high-flow auxiliary hydraulics. Additional attachments, including a high-flow snow blower, wood chipper and stump grinder, are compatible with the new high flow option. Bobcat/866-823-7898

For information, circle 066 or see http://www.oners.ims.ca/2915-066

GOOD THINGS HAPPEN...

AFTER MIDNIGHT

Introducing two advanced premium Kentucky blues from Turf-Seed, Inc.

Midnight II. Rich, dark green-blue and compact-growing. The next generation of Midnight with improved year-round color, increased resistance to rust and mildew, improved summer performance and hard-wearing traffic tolerance.

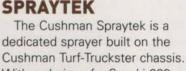
Midnight Star. Deep, dark green. A Midnight hybrid with more seed yield for improved economy, and stubborn resistance to stripe rust.

Combine either with our elite Kentucky blues — **Moonlight, Brilliant and North Star,** or with other quality Turf-Seed, Inc. varieties to create strong, diverse blends and mixes. From the diligent research and superior breeding of Pure Seed Testing come the latest Kentucky blues, two new turfgrass solutions available from Turf-Seed, Inc.



800-247-6910 • www.turf-seed.com • email: info@turf-seed.com • fax: 503-651-2351





With a choice of a Suzuki 660 or 970 engine and an optional sprayer tank capacity of 175 or 300 gal., the Spraytek can be customized to fit your needs. Jacobsen/888-922-8873 For information, circle 109 or see http://www.oners.ims.ca/2915-109

BILLY GOAT MOWERS

Billy Goat's 33-in. FM mower features electric start and a 13-hp Briggs & Stratton Intek I/C with anti-vibration system. Units' 3-in-1 design performs well in mulching, side discharge, and bagging modes, and have fivespeed transaxle with reverse and parking brake. Billy Goat/816-524-9666 For information, circle 064 or see http://www.oners.ims.ca/2915-064



Circle 168 on card or www.oners.ims.ca/2915-168